Lecture 14: Discrete Control

[Chapter: Sequential Control + These Slides]

- Discrete Event Systems
- State Machine-Based Formalisms
- Statecharts
- Grafcet
- · Laboratory 2
- Petri Nets
- Implementation
 - Not covered in the lecture. Homework.

Discrete Event Systems

Definition:

A Discrete Event System (DES) is a discrete-state, event-driven system, that is its state evolution depends entirely on the occurrence of asynchronous discrete events over time.

Sometimes the name *Discrete Event Dynamic System (DEDS)* is used to emphasize the dynamic nature of DES.

2

DES:

- 1. The state space is a discrete set.
- 2. The state transition mechanism is event-driven.
- 3. The events need **not** to be synchronized by, e.g., a clock.

Continuous systems:

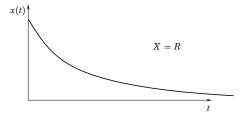
- 1. Continuous-state systems (real-valued variables)
- 2. The state-transition mechanism is time-driven.

Continuous discrete-time systems x(k+1)=Ax(k)+Bu(k) can be viewed as an event-driven system synchronized by clock events.

Continuous System

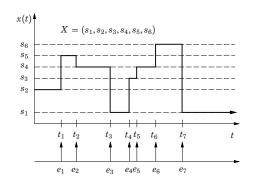
State trajectory is the solution of a differential equation

$$\dot{x}(t) = f(x(t), u(t), t)$$



Discrete Event System

State trajectory (sample path) is piecewise constant function that jumps from one value to another when an event occurs.



Discrete Control Systems

All processes contain discrete elements:

- continuous processes with discrete sensors and/or actuators
- discrete processes
 - manufacturing lines, elevators, traffic systems, ...
- mode changes
 - manual/auto, startup/shutdown
 - production (grade) changes
- · alarm and event handling

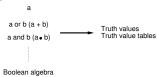
Discrete Logic

- Larger in volume than continuous control
- Very little theoretical support
 - verification, synthesis
 - formal methods beginning to emerge
 - still not widespread in industry

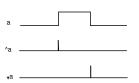
Basic Elements

• Boolean (binary) signals -0,1, $false,true, a,\bar{a}$

expressions



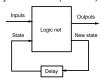
events



Logic Nets

- · Combinatorial nets
 - outputs = f(inputs)
 - interlocks, "förreglingar"
- Sequence nets
 - newstate = f(state,inputs)
 - outputs = g(state,inputs)
 - state machines
 - automata

Asynchronous nets or synchronous (clocked) nets

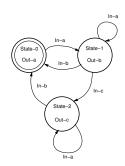


- Discrete Event Systems
- State Machine-Based Formalisms
- Statecharts
- Grafcet
- Laboratory 2
- Petri Nets
- Implementation
 - Not covered in the lecture. Homework.

State Machines

Formal properties ⇒ analysis possible in certain cases
Using state machines is often a good way to structure code.
Systematic ways to write automata code often not taught in programming courses.

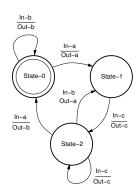
Moore Machine



State transitions in response to input events

Output events (actions) associated with states

Mealy Machine



Output events (actions) associated with input events

- Discrete Event Systems
- State Machine-Based Formalisms
- Statecharts
- Grafcet
- Laboratory 2
- Petri Nets
- Implementation
 - Not covered in the lecture. Homework.

State Machine Extensions

Ordinary state machines lack structure

Extensions needed to make them practically useful

- hierarchy
- concurrency
- history (memory)

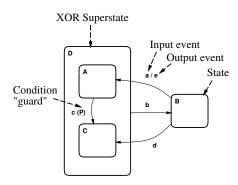
Statecharts

D. Harel, 1987

Statecharts =

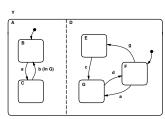
- state machine
- hierarchy
- concurrency
- history

Statechart Syntax



Statecharts Concurrency

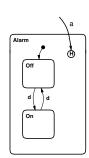
AND Superstates:



Y is the orthogonal product of A and D

When in state (B,F) and event ${\bf a}$ occurs, the system transfers ${\it simultaneously}$ to (C,G).

History Arrows



On event 'a' the last visited state within D becomes active.

• δ exit from $J \Rightarrow (B, E)$

• α exit from $K \Rightarrow (C, F)$

• v exit from $J \Rightarrow (B, F)$

• β exit from $L \Rightarrow (C, most recently visited state in <math>D$)

• ω exit from $(B,G) \Rightarrow K$

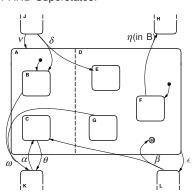
 $\bullet \ \eta \ {\rm exit} \ {\rm from} \ (B,F) \Rightarrow H$

• θ exit from $(C,D) \Rightarrow K$

• ϵ exit from $(A, D) \Rightarrow L$

Syntax

Interfaces for AND Superstates:




Statechart Tools

Statecharts popular for modeling, simulation, and code generation

Used to represent state-transition diagrams in UML tools (Rational/Rose, Rhapsody, \ldots)

Stateflow for Matlab/Simulink



Statechart Semantics

Unfortunately, Harel only gave an informal definition of the semantics

As a results a number of competing semantics were defined.

In 1996, Harel presented his semantics (the Statemate semantics) of Statechart and compared with 11 other semantics.

The lack of a single semantics is still the major problem with Statecharts

Each tool vendor defines his own.

- Discrete Event Systems
- State Machine-Based Formalisms
- Statecharts
- Grafcet
- Laboratory 2
- Petri Nets
- Implementation
 - Not covered in the lecture. Homework.

1

23

Grafcet

Extended state machine formalism for implementation of sequence control

Industrial name: Sequential Function Charts (SFC)

Defined in France in 1977 as a formal specification and realization method for logical controllers

Part of IEC 61131-3 (industry standard for PLC controllers)

Basic elements

Steps:

· active or inactive



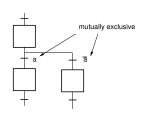
Transitions ("övergång"):



Control structures

Alternative paths:

• branches



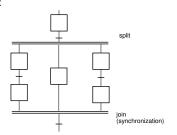
repetition



Illegal Grafcet

Legal Grafcet

Parallel paths:



2

Semantics

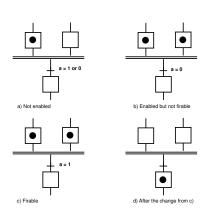
- The initial step(s) is active when the function chart is initiated.
- 2. A transition is fireable if:
 - all steps preceding the transition are active (enabled).
 - the receptivity (transition condition and/or event) of the transition is true

A fireable transition must be fired.

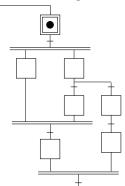
- All the steps preceding the transition are deactivated and all the steps following the transition are activated when a transition is fired
- 4. All fireable transitions are fired simultaneously
- 5. When a step must be both deactivated and activated it remains activated without interrupt

29

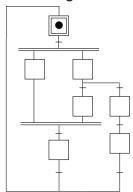
...



Unreachable grafcets



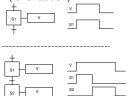
Unsafe grafcets



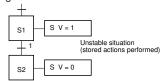
Actions Action block

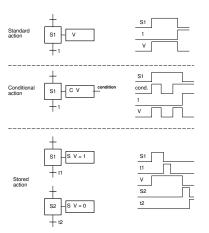
Action types:

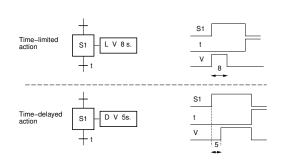
• standard action (level action)



• stored action (impulse action) logical assignment

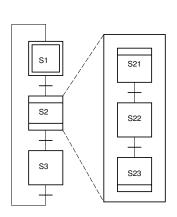






Hierarchy

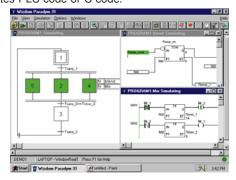
Macro Steps:



37

Grafcet/SFC and IEC-1131 Editors

A large number of graphical IEC 1131-3 editors are available. Generates PLC code or C-code.



• Discrete Event Systems

• State Machine-Based Formalisms

Statecharts

Grafcet

• Laboratory 2

• Petri Nets

• Implementation

- Not covered in the lecture. Homework.

Laboratory 2

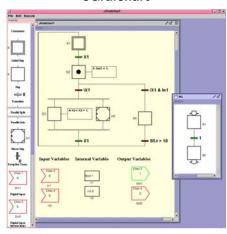
Sequential Control

• bead sorter process

JGrafchart - Lund University

- Grafcet/SFC graphical editor
- Grafcet/SFC run-time system

JGrafchart

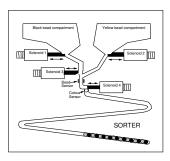


41

4:

Process

Bead Sorter process



• Discrete Event Systems

- State Machine-Based Formalisms
- Statecharts
- Grafcet
- Laboratory 2
- Petri Nets
- Implementation
 - Not covered in the lecture. Homework.

Petri Nets

C.A Petri, TU Darmstadt, 1962

A mathematical and graphical modeling method.

Describe systems that are:

- concurrent
- asynchronous or synchronous
- distributed
- nondeterministic or deterministic

Petri Nets

Can be used at all stages of system development:

- modeling
- analysis
- simulation/visualization ("playing the token game")
- synthesis
- implementation (Grafcet)

Application areas

- · communication protocols
- · distributed systems
- distributed database systems
- flexible manufacturing systems
- logical controller design
- multiprocessor memory systems
- dataflow computing systems
- fault tolerant systems
- ..

Introduction

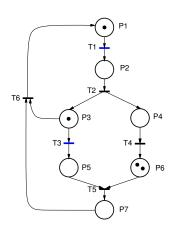
A Petri net is a directed bipartite graph consisting of places ${\cal P}$ and transitions ${\cal T}.$

Places are represented by circles.

Transitions are represented by bars (or rectangles)

Places and transitions are connected by arcs.

In a marked Petri net each place contains a cardinal (zero or positive integer) number of tokens of marks.



Firing rules

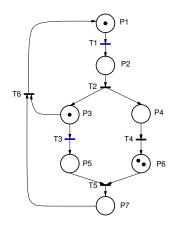
- 1. A transition ${\tt t}$ is enabled if each input place contains at least one token.
- 2. An enabled transition may or may not fire.
- Firing an enabled transition t means removing one token from each input place of t and adding one token to each output place of t.

The firing of a transition has zero duration.

The firing of a sink transition (only input places) only consumes tokens

The firing of a source transition (only output places) only produces tokens.

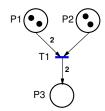
50



Typical interpretations of places and transitions:

Input Places	Transition	Output Places
Preconditions	Event	Postconditions
Input data	Computation step	Output data
Input signals	Signal processor	Output signals
Resources needed	Task or job	Resources needed
Conditions	Clause in logic	Conclusions
Buffers	Processor	Buffers

Generalized Petri Nets



Firing rules:

- 1. A transition t is enabled if each input place p of t contains at least $\mathtt{w}(\mathtt{p},\mathtt{t})$ tokens
- 2. Firing a transition t means removing w(p,t) tokens from each input place p and adding w(t,q) tokens to each output place q.

Petri Net Variants

Timed Petri Nets:

Times associated with transitions or places

${\bf High\text{-}Level\ Petri\ Nets:}$

Tokens are structured data types (objects)

Continuous & Hybrid Petri Nets:

The markings are real numbers instead of integers

Mixed continuous/discrete systems

Analysis

Properties:

- Live: No transitions can become unfireable.
- Deadlock-free: Transitions can always be fired
- Bounded: Finite number of tokens
- .

Analysis methods:

- Reachability methods
 - exhaustive enumeration of all possible markings

Analysis

- Linear algebra methods
 - describe the dynamic behaviour as matrix equations
- Reduction methods
 - transformation rules that reduce the net to a simpler net while preserving the properties of interest

56

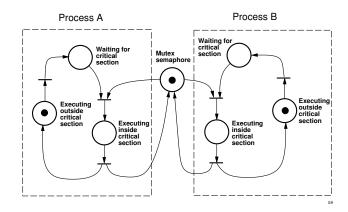
The classical real-time problems

Dijkstra's classical problems

- mutual exclusion problem
- producer-consumer problem
- readers-writers problem
- dining philosophers problem

All can be modeled by Petri Nets.

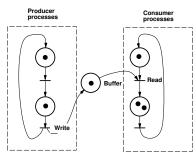
Mutual Exclusion



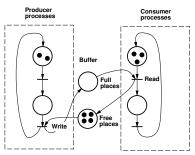
57

Producer-Consumer

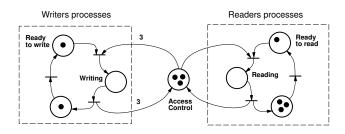
Unbounded buffer:



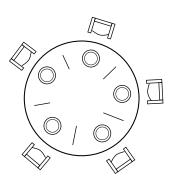
Bounded buffer:



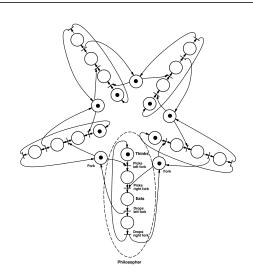
Readers-Writers



Dining Philosophers



6



Left flow flow Thinks

64

- Discrete Event Systems
- State Machine-Based Formalisms
- Statecharts
- Grafcet
- Laboratory 2
- Petri Nets
- Implementation
 - Not covered in the lecture. Homework.

Coding State Machines

Using state machines is often a good way to structure code.

Systematic ways to write automata code often not taught in programming courses.

Issues:

- active or passive object
- Mealy vs Moore machines
- states with timeout events
- states with periodic activities

Often convenient to implement state machines as periodic processes with a period that is determined by the shortest time required when making a state transition.

Example: Passive state machine

The state machine is implemented as a synchronized object

```
public class PassiveMealyMachine {
    private static final int STATEO = 0;
    private static final int STATE1 = 1;
    private static final int STATE2 = 2;
    private static final int INA = 0;
    private static final int INB = 1;
    private static final int INC = 2;
    private static final int OUTA = 0;
    private static final int OUTA = 1;
    private static final int OUTC = 2;

    private int state;

PassiveMealyMachine() {
        state = STATEO;
    }

    private void generateEvent(int outEvent) {
        // Do something
}
```

```
public synchronized void inputEvent(int event) {
    case STATEO : switch (event) {
                     case INA : generateEvent(OUTA);
                                state = STATE1;
                                break;
                     case INB : generateEvent(OUTB);
                                break:
                      default : break;
                  }: break:
    case STATE1 :
                     {\tt case\ INC\ :\ generateEvent(OUTC);}
                                state = STATE2;
                                break;
                     default : break;
                  }; break;
    case STATE2 : switch (event) {
                     case INA : generateEvent(OUTB);
                                state = STATEO;
                     case INC : generateEvent(OUTC);
                                break;
                      default : break;
                  }: break:
7-
```

Active State Machines

The state machine could also be implemented as an active object (thread)

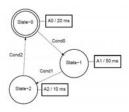
The thread object would typically contain an event-buffer (e.g., an RTEventBuffer).

The run method would consist of an infinite loop that waits for an incoming event (RTEvent) and switches state depending on the event.

Example: Active state machine 1

An activity is an action that is executed periodically while a state is active.

More natural to implement the state machine as a thread.



```
public class ActiveMachine1 extends Thread {
   private static final int STATEO = 0;
   private static final int STATE1 = 1;
   private static final int STATE2 = 2;
   private int state;

ActiveMachine1() {
    state = STATEO;
   }

   private boolean cond0() {
        // Returns true if condition 0 is true
   }
   private boolean cond1() {
   }
   private boolean cond2() {
   }

   private void action0() {
        // Executes action 0
   }
   private void action1() {
   }
   private void action2() {
   }
}
```

```
public void run() {
     long t = System.currentTimeMillis();
    long duration;
     while (true) {
       switch (state) {
    case STATEO : {
             t = t + 20;
            duration = t - System.currentTimeMillis();
if (duration > 0) {
                  sleep(duration);
               } catch (InterruptedException e) {}
            if (cond0()) {state = STATE1:}
          } break;
case STATE1 : {
// Similar as for STATEO. Executes action1, waits for 50 ms, checks // cond1 and then changes to {\tt STATE2}
          }: break:
          case STATE2 : {
// Similar as for STATEO. Executes action2, waits for 10 ms, checks // cond2 and then changes to STATEO
          }; break;
    }-
```

Comments

- Conditions tested at a frequency determined by the activity frequencies of the different states.
- sleep() spread out in the code

Example: Active state machine 2

The thread runs at a constant (high) base frequency. Activity frequencies multiples of the base frequency. Conditions tested at the base frequency.

73

74

Comments

- Polled time handling
- · Complicated handling of counter
- Conditions tested at a high rate